Collection: Elevate Former name: Gyali 125

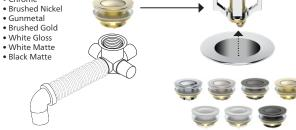




Order Bath and Installation Kit separately.

FlexiWaste Installation Kit includes premium Pop-out Bath Waste. Colour options:





365 1700 675

Freestanding bath – 1700 Integrated overflow, stainless steel overflow slot

Features

- Organic form, high back and smooth contours
- Seamless design
- White sanitary grade acrylic, White Gloss finish
- Excellent heat retention properties
- Adjustable support feet
- Suits 40mm waste (not supplied)
- Bath has integrated overflow with polished stainless steel overflow plate

Installation

Refer to installation instructions.

The bath is supplied with four adjustable support feet on the base frame of the bath. Position the bath and use the adjustable feet to level the bath. Leave a 3mm void between the base of the bath and the floor. Use silicone around the base to seal the bath to the floor. Allow a 20mm gap in the silicone seal as a weephole (gap is designed to reveal any plumbing leakage).

Use acetic cured silicone sealant. Do not use epoxy type adhesives.

Order codes

Bath only - Integrated Overflow

191541 Arko 125, 1700 mm

(Old code: SBT-125)

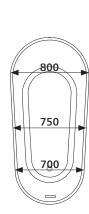
OPTIONAL EXTRA — ORDER SEPARATELY

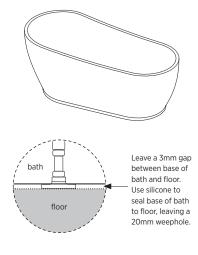
Bath Installation Kit + Pop-out Waste to suit Integrated Overflow

FlexiWaste Installation Kit with premium Pop-out Bath Waste, with colour options, is available as an optional extra.

Note: 'No OF' waste should be used for Integrated Overflow baths.

192179	FlexiWaste Bath Waste Pop-out Kit, no OF, Chrome
192329	FlexiWaste Bath Waste Pop-out Kit, no OF, Brushed Nickel
192332	FlexiWaste Bath Waste Pop-out Kit, no OF, Gunmetal
192333	FlexiWaste Bath Waste Pop-out Kit, no OF, Brushed Gold
192331	FlexiWaste Bath Waste Pop-out Kit, no OF, White Gloss
192458	FlexiWaste Bath Waste Pop-out Kit, no OF, White Matte
192330	FlexiWaste Bath Waste Pop-out Kit, no OF, Black Matte







Bath has integrated overflow.

kitchen + laundry + bathroom ware

Please note

- All measurements are in millimetres.
- Dimensions are nominal and subject to normal manufacturing variations.
- Fixing: Use silicone sealant. Do not use epoxy type adhesives.
- Specifications may vary without notice as part of our continuous improvement practices.
- Clean with a damp cloth. Do not use abrasive cleaners, liquids or pastes.



Scan to view bath on our website